

Tooth and Tooth Fairy Activity Sheets!


Starring Lou from The Last Loose Tooth!



PDF includes:

- Make Your Own Special Tooth (art and story project)
- Make Your Own Tooth Fairy (art project exploring diversity)
- My Tooth Loss Diary (chart to fill out dates of lost teeth)
- Classroom Tooth Loss Chart (teeth lost graphed by month)
- Tooth Fairy letter templates (one for JK/SK, one for gr. 1-3)
- Lost Tooth Certificate (for teeth lost at school)
- Dental Vocabulary (two pages)
- Tooth Tips & Facts (three illustrated pages of fun tooth trivia)
- Dental health word search
- Dental health word scramble
- Parts of the tooth (cut-and-paste activity)
- Parts of the mouth (cut-and-paste activity)
- Baby teeth (cut-and-paste activity)

ACTIVITIES ARE IN FULL COLOR AND BLACK & WHITE



THE LAST LOOSE TOOTH

By: Tyler Clark Burke

ou was the last baby tooth in the mouth. The other teeth, one by one, took the plunge into the great unknown, each tumbling from the mouth in a silly fashion true to their character.



The front teeth loved attention, so they leapt first.


The grumpiest tooth, rotten Cary, was pulled by the dentist a few days after Hallowe'en.

Too frightened to leave—but also too scared to stay— Lou finally made the decision to leave the mouth

once the "boring," busy, and distracted adult teeth started to crowd him out.

But what will Lou think of The Great Land of Teeth?

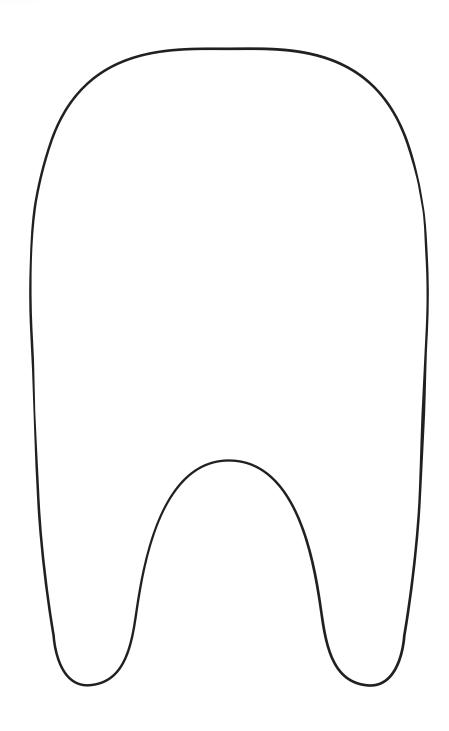
"Humorous, cheery, imaginative illustrations present, both in interior art and on endpapers, the denizens of upper and lower gums as close-knit, supportive companions." — KIRKUS REVIEWS




ISBN: 9780593121443

My name:

MAKE YOUR OWN SPECIAL TOOTH!






My special tooth's name:

My	name:	

MY SPECIAL TOOTH!



My special tooth is na	ımed:
It likes to eat	
And loves going to	
My special tooth look	S
And usually wears	
My special tooth enjo	ys
It doesn't much like	
My favorite part of m	y special tooth is:
HAT MOSE TOOM	
A DLICP asks asses	

A A			
M	Y	name:	

WHAT DOES YOUR TOOTH FAIRY LOOK LIKE?

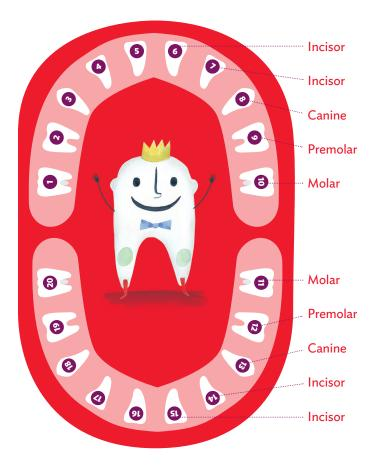




WHAT DOES YOUR TOOTH FAIRY LOOK LIKE?




My Tooth Loss Diary!



	DATES OF TOOTH LOSS:			
1				
2				
3				
4				
5				

6			
7		 	
8			
9			
10			
11			
12	 	 	
13			
14			
15			
16	 	 	
17	 	 	
18		 	
19			
20			

TOOTH LOSS CHART!



Dear Jooth	Fairy,
	Sincerely,



Dear Jooth Fairy,



I hope you've had a _	good/special/wonderful
l lost atop/bottom	tooth!
I feelhappy/excited/nervous	
Thank you for visiting	g my pillow/room/home
I'm saving my tooth n	noney for a/an
Have afli	ght back to Tooth Fairy Land!



Sincerely,



Dental Vocabulary

Baby teeth (primary teeth): The first set of 20 temporary teeth. They normally fall out one by one between ages 6 and 12.



Canines: The four teeth that have a rounded or pointed tip used for biting food.

Cavities: Dental infections in our teeth caused by bacteria.

Crown: The portion of a tooth above the gum line that is covered by enamel.

Dental Hygienist: A person who cleans teeth and helps patients learn about dental care.

Dentin: Inner layer of the tooth under the surface enamel.

Dentist: A doctor who cares for teeth.

Enamel: The hard material that covers the outside of the tooth.

Filling: The materials used to fill a cavity, like metal, porcelain, or resin.

Floss: A piece of special dental thread used to clean between the teeth.



Kids have 20 baby teeth!





Dental Vocabulary

Fluoride: A mineral often added to toothpaste to help strengthen tooth enamel.

Gums: Soft tissue that protect the roots of your teeth and the teeth that haven't grown in yet.



CANINE **PREMOLAR**



Incisors: The four front upper and lower teeth used for tearing and cutting food.



Molars: The large back teeth used for grinding food.

Permanent teeth (adult teeth): The 32 adult teeth that emerge to replace the baby teeth.



Premolars: The back teeth in front of the molars. PREMOLAR We use our premolars for chewing food.

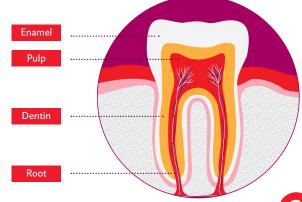
Pulp: The living part of the tooth found inside the dentin.

Adults have 32 teeth!


Root: The part of the tooth that connects it to the jaw.


Tooth Extraction: Removal of a tooth by a dentist.






TOOTH TIPS & FACTS





Tooth Tips & Facts



Toothy Word Search!

```
R
     S
         S
           Z
     J
       QMU
X N
         QS
       K
     F
             E
     E
    X
     В
       AOZMW
  GM
     VCAZUYGZ
```

Good luck!

Find these words:

CANINE	FILLING	PULP	
CAVITY	FLOSS	ROOT	3
CROWN	GUMS	SMILE	
DENTIST	MOLAR	TEETH	
ENAMEL	MOUTH	TOOTHBRUSH	Н

My name:

3HCBooks.com / www.TylerClarkBurke.com • Say hellol: @tcbtcbtcb #TheLastLooseTooth

Toothy Word Search!

V M R L Z A Q E H M U E P Z M G A D Y W C W T R X Z D L M D G E I X P N A W P V T M E A K C N T O O T H B R U S H S Z O X P I D L K T C A V I T Y F W S S O L F O G O H N T W X M E H E I L L R S U S Z N P M L N D W G X N I J Q M U E D I F A H R W C P C F K Q S D M N P M T H V N V T E E T H S W O U E U D Z P J R A N T O O R R L L O N P Y A X L I Q R E A D P E M I J L Y X E N C D I M X N N V V O D G M B A O Z M W I A U O M U F V U V C A Z U Y G Z R

Find these words:

CANINE	FILLING	PULP
CAVITY	FLOSS	ROOT
CROWN	GUMS	SMILE
DENTIST	MOLAR	TEETH
ENAMEL	MOUTH	TOOTHBRUSH

Good luck!

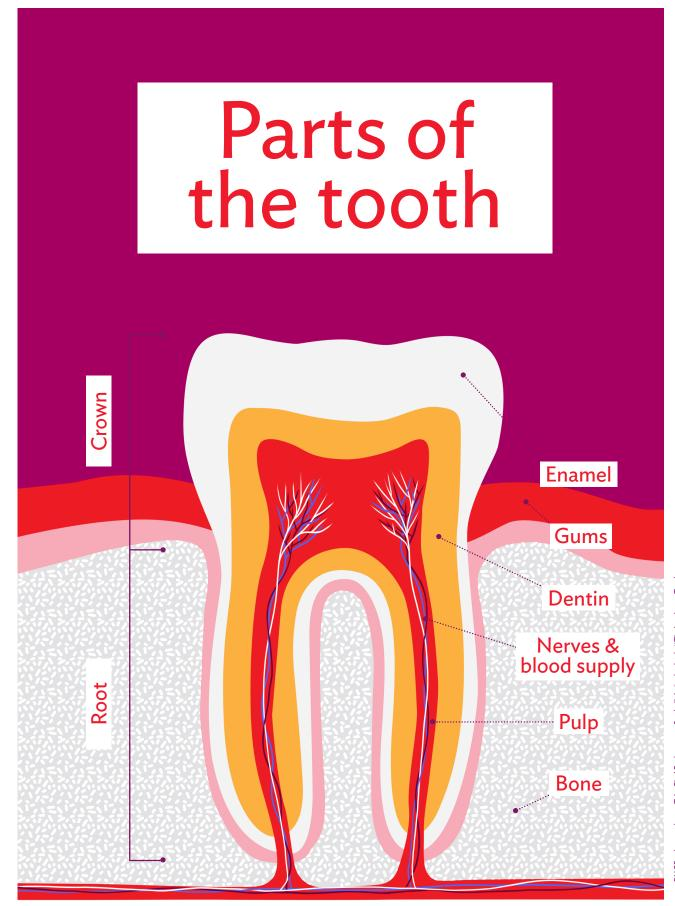
Word Scramble!

OTOR			
HTOOT Clue:	 	 	
SLOFS	 	 	
CWORN:	 	 	
MLARO:		 	
DNETSIT: Clue:	 	 	

My name:



ww.RHCBooks.com/www.TylerClarkBurke.com • Say hellol: @tcbtcbtcb #TheLastLooseTooth



HCBooks.com/www.TylerClarkBurke.com • Say hello!: @tcbtcbtcb #TheLastLooseTooth

Dentin

Bone

| Gums |

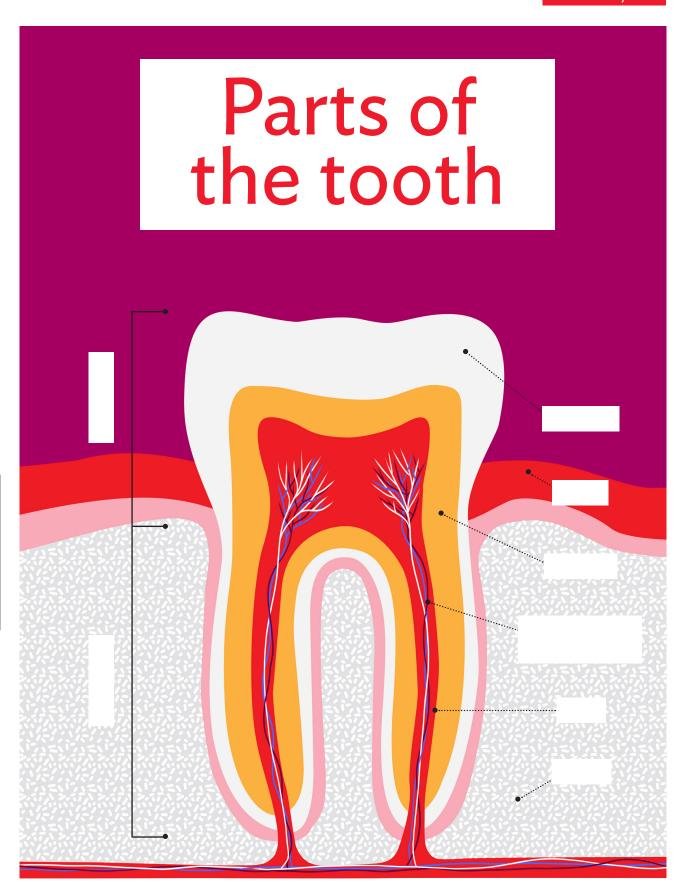
Pulp | Enamel

Nerves & blood supply

Crown

Root C





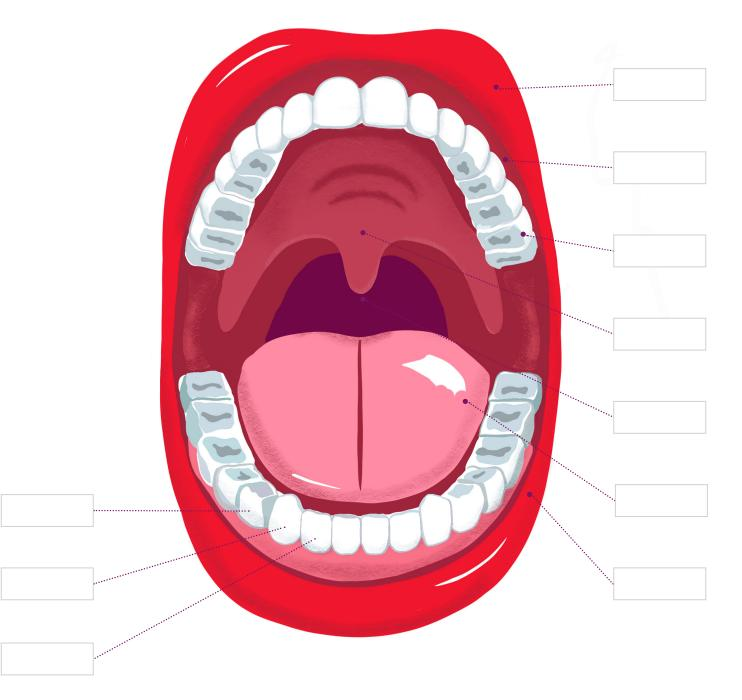
My name:

Parts of the mouth



www.RHCBooks.com/www.TylerClarkBurke.com ~ Say ~ hello!: @tcbtcbtcb ~ #TheLastLooseTooth ~ Say ~ Say ~ hello!: @tcbtcbtcb ~ #TheLastLooseTooth ~ Say ~ Say

Parts of the mouth



My name:

Molar	Canine	Incisor
Lip	Gums	Teeth
Uvula	Throat	Tongue





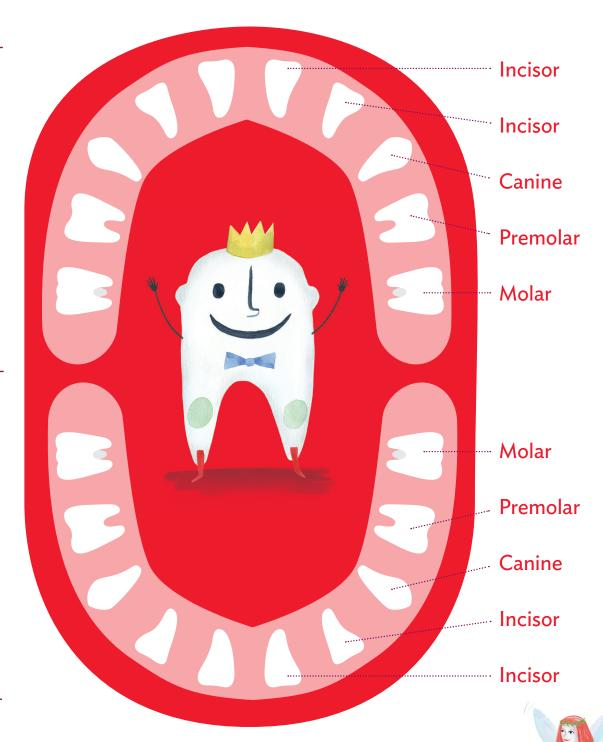




Baby Teeth

Upper Mouth

Lower Mouth



Kids have 20 teeth!



Incisor Incisor		Canine	Premolar	Molar
		apar Maut		

